



Flostar M

Designed to meet the advanced needs of water utilities in large revenue collection applications

Engineered for reliability and built upon 20 years of industry-leading design, Itron's Flostar M is the best choice for drinking water metering in commercial and industrial applications.

FEATURES AND BENEFITS

- » Low flow accuracy
- » Peak flow capacity
- » Highly engineered materials

Wide Measuring Range

Flostar M is a single jet meter available in sizes from DN 40 to 150.

Its metrological performances far exceed ISO/EEC Class C standards.

Its low flow accuracy range combined with significant peak flow capacity ensure complete and efficient measurement whatever the faced flow-rates.

Reliability

Flostar M features a direct magnetic transmission between the turbine and the register without any intermediate gearing in the metered water.

This results in a very robust and reliable design able to withstand most types of potable water environments.

Ease of read in the toughest humid environments (ie: flooded pits) is secured by hermetically sealed IP68 register (copper can/mineral glass envelope).

Simple an effective

Simple but highly engineered materials and design enable a very long durability and the best performances for water metering.

Endurance & Peak Flow Resistance

Performance over time is a key requirement for efficient billing. Flostar M features a patented turbine ball pivoting enhancing endurance at low flow-rates. Hydrodynamic balance and turbine design bring resistance at high and peak flows.

- » Single jet Class C
- » Hermetically sealed register (coppercan/mineral glass envelope)
- » Patented ball pivot
- » Patented turbine levitation



Flostar M DN65



Flostar M indicator



Cyble RF fitted on Flostar M

WORKING PRINCIPLE

Flostar M is a single jet meter. The water jet is canalized by an injector before hitting the turbine. The single jet tapered injector straightens the flow profile. Its large bore area prevents meter overspeed by clogging.

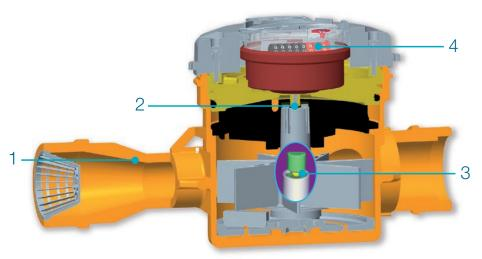
The high precision design of the inlet

1 allows Flostar M to meet best accuracy without the need for any bypass or calibration vane adjustment system. The turbine movement is directly transmitted to the extra dry register through a magnetic coupling

2 without the need for any intermediate gearing in the metered water.

This allows Flostar M to conserve its initial accuracy over time, under the most demanding service conditions of potable water networks.

High quality material for the turbine bearings and patented ball pivot design allows detection of leakages initially and over time regardless of the flow profiles. The hermetically sealed copper can/mineral glass enveloppe of the IP68 register dissafeguarding the read and integrity of the indicator in the toughest environments (flooded pits, mechanical tampering attempts, ...).



Flostar M DN40 3D Section

COMMUNICATION: READY FOR SMART METERING

Flostar M is supplied pre-equipped with Cyble Target

Allows communication and remote reading through:

- » Pulse output (Cyble Sensor)
- » M-Bus protocol (Cyble M-Bus)
- » Radio frequency wireless link (Cyble RF)

These Cyble modules allow the Flostar M meter to be connected with various associated systems like our supervision system WaterMind (see specfic leaflet). They are particularly adapted to commercial and industrial applications where a need for frequent meter monitoring is expressed especially in hard-to-read locations.

Key Advantages of Cyble Technology

- » No need for additional investment on the meter to implement remote reading
- » Itron standardized meter interface, irrespective of meter technology and widely spread on Itron water meters range
- » Reliable electronic switching (no wear or bouncing)
- » Reverse flow management
- » Field proven technology with a 25 years experience
- » Not affected by magnetic tampering

METROLOGICAL CHARACTERISTICS

MID / ISO 4064-1:2005 / OIML R49 Approval Values

MID Approval Certificate										
N° LNE 23699 and N° LNE 23702										
Nominal diameter (D	N)	mm	40	50	65	80	100	150		
Minimal flowrate	(Q1)	l/h	≥ 100*	≥ 79*	≥ 127*	≥ 157.5*	≥ 250*	≥ 254*		
Transition flowrate	(Q2)	l/h	≥ 160	≥ 127	≥ 203	≥ 252	≥ 400	≥ 406		
Permanent flow rate	(Q3)	m³/h	16	25	40	63	100	160		
Overload flowrate	(Q4)	m³/h	20	31.25	50	78.75	125	200		
Dynamic	(Q3/Q1)		≤ 160	≤ 315	≤ 400	≤ 400	≤ 400	≤ 630		
Standard Ratio	(Q3/Q1)		160	250	315	315	315	315		
Q2/Q1					1	.6				
Accuracy class						2				
Temperature class		°C			T50			T30		
Maximum Admissible	Pressure	bar			16			20		
Orientation					Horizontal			Horizontal		
Indicating range		m^3			999999			9999999		
Verification scale interv	/al	L			0.2			2		
Climatic influence clas	S			+	-5°C;+55°	С		-		
* respectively with dynamics Q	3/Q1									

 Qmin
 Qmax

 Qmin/2
 ISO 4064-1 : 1993 Class C
 1,25 x Qmax

 FI OSTAR M Real Canabilities
 1,25 x Qmax

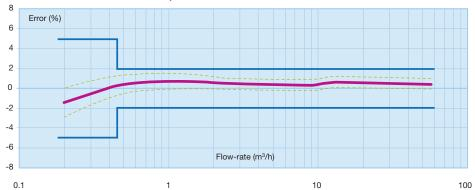
Performance Values

Nominal diameter (DN)	mm	40	50 or 65	65 or 80	80 or 100	100	150	
	inches	1" ½	2" or 2" 1/2	2" ½ or 3"	3" or 4"	4" or 6"	6"	
Starting flow*	l/h	22	32	35	50	70	90	
Accuracy ± 2% from*	l/h	65	80	120	180	280	300	
Accuracy ± 5% from*	l/h	45	60	100	120	170	200	
Admissible peak flow (2 hrs. max.)**	m³/h	40	50	60	90	135	260	
Max. temperature for short period	°C			(60			
Max. admissible pressure	bar		16		20			
Cyble HF pulse weight	L			10			100	
*Average values - ** Without impact on accuracy performances.								

EEC/ISO Approval Values

Nominal diameter (DN)		mm	40	50 or 65	65 or 80	80 or 100	100	150
		inches	1" 1/2	2" or 2" ½	2" ½ or 3"	3" or 4"	4" or 6"	6"
EEC/ISO class approval			Class C horizontal position					
Nominal flow rate	Qn	m³/h	10	15	20	30	50	100
Maximum flow rate	Qmax	m³/h	20	30	40	60	100	200
Accuracy ± 2% class C	Qt	l/h	150	225	300	450	750	1500
Accuracy ± 5% class C	Qmin	l/h	100	90	120	180	300	600
Testing pressure		bar		25		32)	
Max. temperature		°C			(30		
Headloss group		bar	1		0.	6		1
Min. scale interval		L			0.2			2
Indicating range	DN 40 DN 15	to 100 0		99.99 m³ 999.9 m³				
EEC approval certificate	DN 40 DN 15	to 100 0	F06-G					
* DN 65, 80 and 100 approved in class B other positions.								

TYPICAL ACCURACY CURVE, FLOSTAR M QN 30 M3/H

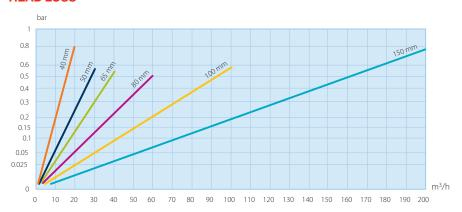


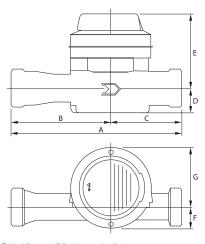
Mobile Flanges

Flostar M from DN65 to DN 150 are equipped with mobile flanges allowing easy installation in a horizontal position.



HEAD LOSS

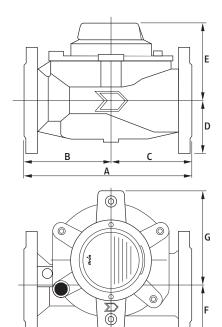




DN 40 and 50 (threaded)

DIMENSIONS

Nominal diameter	(DN)	mm	40	50	50	65	80	100	150
Meter connections			G 2" B	G 2" ½ B	Flanges ISO PN10/16	compatible v	Mobile with major stand	flanges dards (ISO / DIN	N/ANSI/BS)
A (length)	ISO DIN	mm mm	300	300 270	300 270	300 300	350 300	350 360	450* -
В		mm	175	175	175	180	200	184	240
С		mm	125	125	125	120	150	166	210
D		mm	45	48	83	92	100	110	144
Е		mm	133	130	130	129	135	148	173
F		mm	40	40	83	92	100	110	144
G		mm	104	104	104	118	171	198	236
Weight		Kg	5.7	6	10	17	21	31.5	62.1
*Additional sleeve DN 150 length 50 mm available.									



DN 50 upto 150 (flanged)

INSTALLATION REQUIREMENTS

- » Flostar M should be installed in the horizontal position with totalizer facing up for optimum performances.
- » Installation of a strainer upstream of the meter is recommended to protect the hydraulics from water-borne particles and debris. Please consult Itron's strainer brochure.
 - Flostar M DN 40 is supplied as standard with a strainer and can be fitted with standard non return valve on request).
- » Flostar M is not sensitive to flow disturbers (sensitivity class U0D0)

Easy sizing of the meter

Flostar M DN50, DN65 and DN80 can be supplied with bigger flanges and lengths to facilitate meter sizing to the real usage flow rates.



Our company is the world's leading provider of smart metering, data collection and utility software systems, with over 8,000 utilities worldwide relying on our technology to optimize the delivery and use of energy and water.

To realize your smarter energy and water future, start here: www.itron.com

For more information, contact your local sales representative or agency:

ITRON WATER METERING

9, rue Ampère 71031 Mâcon cedex France

Phone: +33 3 85 29 39 00 **Fax:** +33 3 85 29 38 58

While Itron strives to make the content of its marketing materials as timely and accurate as possible, Itron makes no claims, promises, or guarantees about the accuracy, completeness, or adequacy of, and expressly disclaims liability for errors and omissions in, such materials. No warranty of any kind, implied, expressed, or statutory, including but not limited to the warranties of non-infringement of third party rights, tittle, merchantability, and fitness for a particular purpose, is given with respect to the content of these marketing materials. © Copyright 2014, Itron. All rights reserved. WA-0009.4-EN-02.14